Study Starter Activities (Ages Birth to 5 years old)

FAMILY

Math Activities (3)

1.

3.




How many people are in your family?
https://teachingmama.org/preschool-family-theme-activities/

2. Graph how many boys and girls are in your family



Use shapes to make houses, apartments, condos, etc that we live in



ART Activities (3)

1.



Great for every infant/ toddler using their hand and foot prints

2. Have each child create an all about me poster at home with their family



Create a tie with facts about you and your family

Cooking Activity (2)

3.


- 1. Multicultural taste test. Have families bring in a treat or recipe that they make at home from their culture.
- 2. Make a cookbook using a family recipe from everyone in your class or multiple classes .

Reading Activities & Book (4)

1. Make your own book and color it https://teachingmama.org/preschool-family-theme-activities/




Create your own classroom book every page is a different student and their family https://teachingmama.org/preschool-family-theme-activities/



2.

3.

Incorporate math . Count how many families are in your class.



4. Create a family tree



https://sleepingshouldbeeasy.com/childrens-books-about-family/

This website has lots of books you can choose from about families

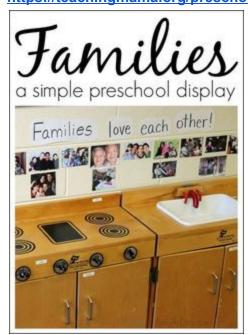
Science/ Social Science Activity (3)



https://teachingmama.org/preschool-family-theme-activities/



https://teachingmama.org/preschool-family-theme-activities/



3.

2.

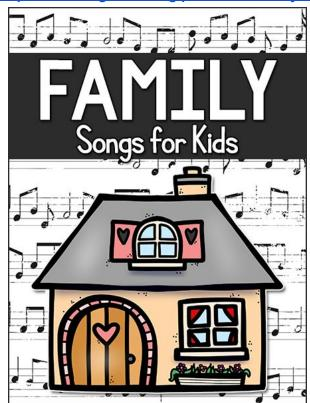
Have children bring in pictures of their family and post them around the room . Talk about their families and come back to them every day .

Game/Fun Activity (3)

1.



https://teachingmama.org/preschool-family-theme-activities/



https://www.prekinders.com/kids-songs-family/



http://www.sommerslionpride.com/2013/09/thumbs-up-for-thinking-maps.html

Outdoor Activity (3)

1. Draw a picture of your family with chalk

2.

3.



3. Scavenger hunt to find family items. (Dads shoe, moms robe, brothers toy, baby blanket)